


In the beginning

- Paul Dolkos
- "Working the Mill Job" MR April 2000
- Doug Harding 2-part article
- "Modeling a Meat Plant and Its Operations" RMC Oct-Nov 2004
- Swift plant in north Portland





Meat Packing Plant (steam & transition era)


- 1947 50 Swift plants across the nation
- Multi-track large industry co-located with stockyards
- Parent company outbound reefers or leased cars
- Inbound rail Stock cars and processing materials
- Outbound rail hanging meat, canned meat and by-products
- Decker 13,500 inbound and outbound cars in 1935 - 25 reefers outbound daily



Swift Reefers



Beef, Lamb, Pork, Bacon, Sausage, Canned Meats, Bonemeal, Hides, Tallow, Offal, Wool, Lard, Tankage



Big Industry

- Space is 9' by 2'
- Swift located with Portland Union Stockyards
- Walthers modules, Campbell stock pens
- Traffic holds 12-18 cars multiple car types
- Multiple car moves within plant
- Occupies 2 operators for entire ops session



Paul Dolkos photo courtesy of Model Railroader – Great Model Railroads 2014

Third Version



Fourth Version - Additions



OREGON COAST RAILROAD

The Oregon Coast Railroad - 1957

HOYT STREET YARD



Bernerd Kempinski photo

Working Swift

- P.T.D RR works Swift & Stockyard
- Swift is within Hoyt Street Yard limits – switch crew works for Hoyt Street Yardmaster
- Switcher leaves Hoyt Street Yard with 8-12 cars each trick
- Engine crew works Swift
- Switch lists used for Inbound and Outbound car movements
- Outbound cars return to Hoyt Street for further movement

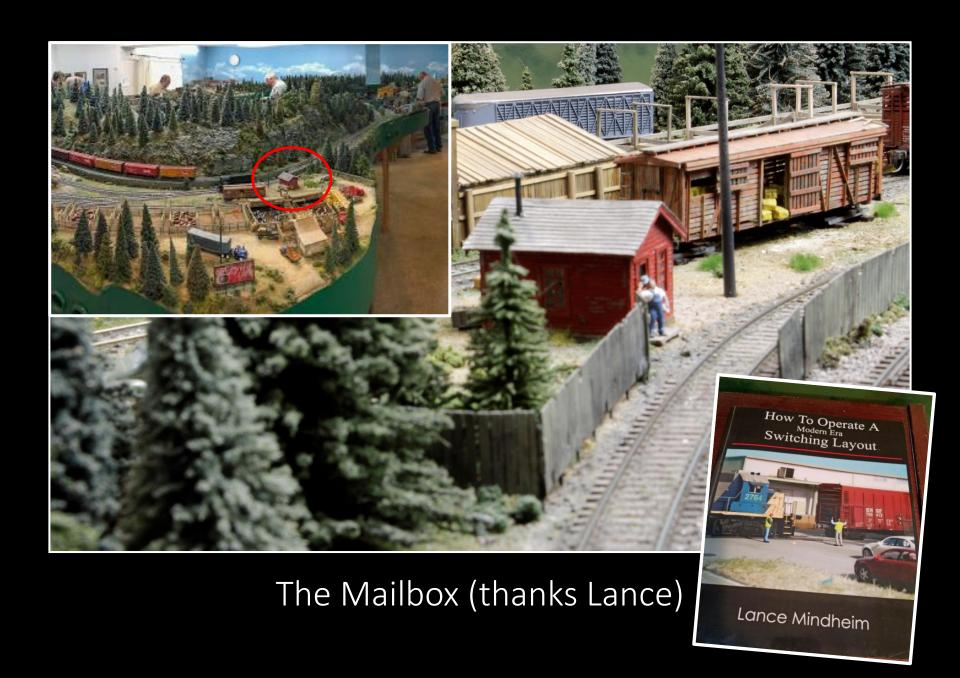




Operating Scheme – Yard Transfer




Operating Scheme – Backing In





The Mailbox (thanks Lance)




Products and Cars



Products and Cars




Products and Cars




2 ½ Stock Cars = 1 Reefer so 50 stock cars per day = 20 Reefers 20 Stock Cars = 1 car per day by-product or inbound material = 12-15 various cars


Car Ratios (Cattle packing plant - 2000 head daily)



Operating Scheme – Track Purposes



Operating Scheme – Reefer Movements



Working Swift (cont)

- Cars at Swift when trick starts are ready for movement
- Cars departing Swift go to Hoyt Street can be moved to interchange track
- During trick Swift engine or Hoyt Street switcher move inbound and outbound cars to and from Hoyt Street & Swift – Yardmaster call
- Late In Trick stock Extra arrives
- Swift works Extra stock cars Extra reorders train for return
- At trick end Swift switcher departs for Hoyt Street with outbound cars



What to include – what to ignore

- Car cleanout
- Reefer car repair
- Car weighing
- Sheep (mostly), Hogs
- Ice reefers versus mechanical reefers
- Outbound stock
- Offal and other awful
- Hay and Feed
- ????????




The Future

Increase Union Stockyard traffic

Additional/longer interchange track (NP, SPS, UP)

Meat Trains or adding cars to passing trains

Add a scale track?






RailwayBullShippersGroup@groups.io

 Comments by Doug Harding and Bob Chaparro

Doug Harding "Modeling a Meat Plant and Its Operations" *Railroad Model Craftsman* Oct & Nov 2004

Livestock & Meatpacking by Jeff Wilson, Kalmbach, 2013



Live Stock Operations: History, Equipment, Facilities & Modeling by J. Stephen Sandifer

ocrr@comcast.net